ICT Risk Assessment

Fabrizio Baiardi f.baiardi@unipi.it

Peter Pietzuch - Imperial College London

Syllabus

- Security
 - New Threat Model
 - New Attacks
 - Countermeasures

Cloud provider

Enclaves encryption + execution

Outline

1. Motivation: Trustworthy data processing in untrusted clouds

2. Overview of Intel SGX

3. Description of SGX-LKL Design

4. Description of preliminary SGX-Spark Design

5. Source code release of Java support on GitHub

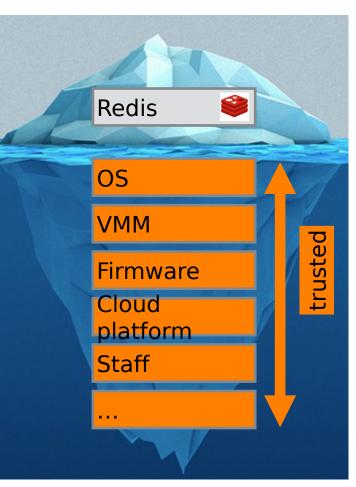
1. Motivation: Trustworthy Data Processing

Trust Issues: Provider Perspective

Cloud provider does not trust users

Use virtual machines to isolate users from each other and the host

VMs only provide one way protection

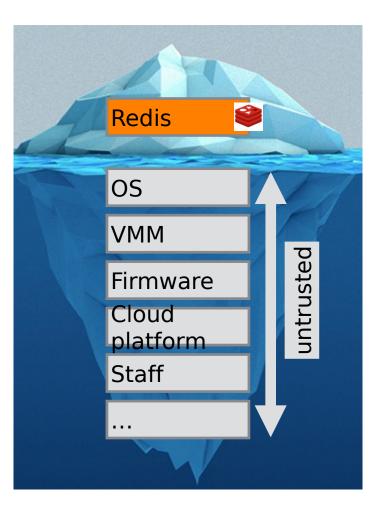


Trust Issues: User Perspective

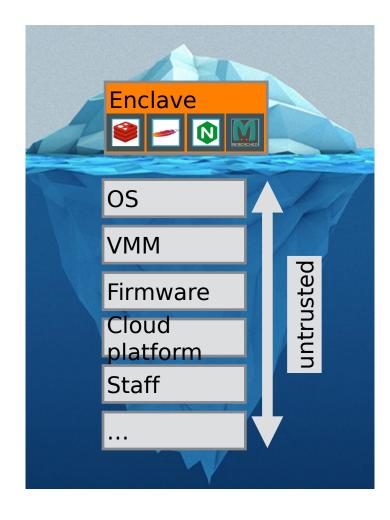
Users trust their applications

Users must implicitly trust cloud provider

Existing applications implicitly assume trusted operating system



Trusted Execution Support with Intel SGX



Users create HW-enforced trusted environment (enclave)

Supports unprivileged user code

Protects against strong attacker model

Remote attestation

Available on commodity CPUs



Trusted Execution Support with Intel SGX

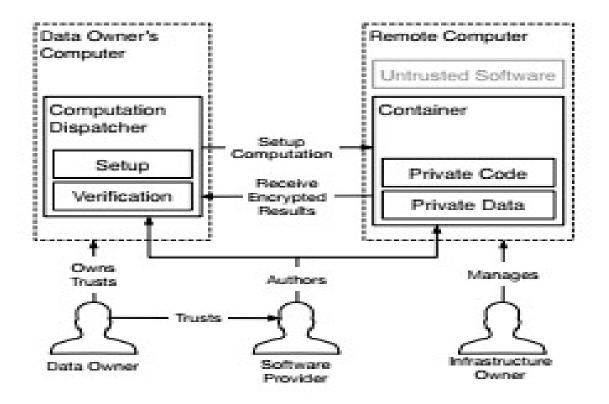
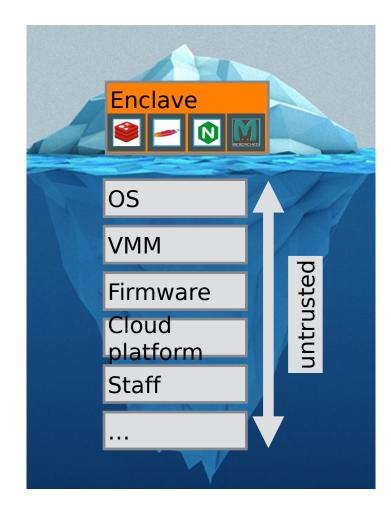


Figure 1: Secure remote computation. A user relies on a remote computer, owned by an untrusted party, to perform some computation on her data. The user has some assurance of the computation's integrity and confidentiality.

Trusted Execution Support with Intel SGX



Users create HW-enforced trusted environment (enclave)

Supports unprivileged user code

Protects against strong attacker model

Remote attestation

Available on commodity CPUs

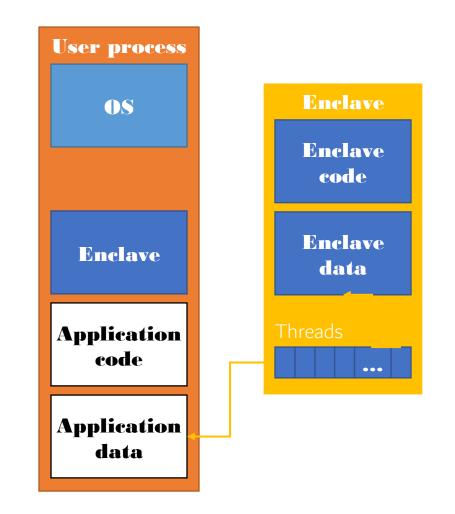


2. Overview of Intel SGX

Trusted Execution Environments

Trusted execution environment (TEE) in process

- Own code & data
- Controlled entry points
- Provides confidentiality & integrity
- Supports multiple threads
- Full access to application memory



Intel Software Guard Extensions (SGX)

Extension of Instruction Set Architecture (ISA) in recent Intel CPUs

- Skylake (2015), Kaby lake (2016)

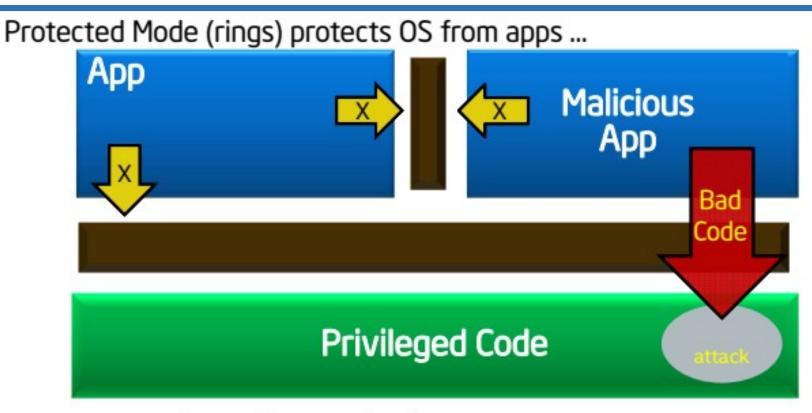
Protects confidentiality and integrity of code & data in untrusted environments

- Platform owner considered malicious
- Only CPU chip and isolated region trusted

In a few words

- Allow application developers to protect sensitive data from unauthorized access or modification by rogue software running at higher privilege levels.
- Enable applications to preserve the confidentiality and integrity of sensitive code and data without disrupting the ability of legitimate system software to schedule and manage the use of platform resources.
- 3. Enable consumers of computing devices to retain control of their platforms and the freedom to install and uninstall applications and services as they choose.
- 4. Enable the platform to measure an application's trusted code and produce a signed attestation, rooted in the processor, that includes this measurement and other certification that the code has been correctly initialized in a trustable environment.
- 5. Enable the development of trusted applications using familiar tools and processes.
- Allow the performance of trusted applications to scale with the capabilities of the underlying application processor.
- Enable software vendors to deliver trusted applications and updates at their cadence, using the distribution channels of their choice.
- Enable applications to define secure regions of code and data that maintain confidentiality even when an attacker has physical control of the platform and can conduct direct attacks on memory.

The Basic Issue: Why Aren't Compute Devices Trustworthy?

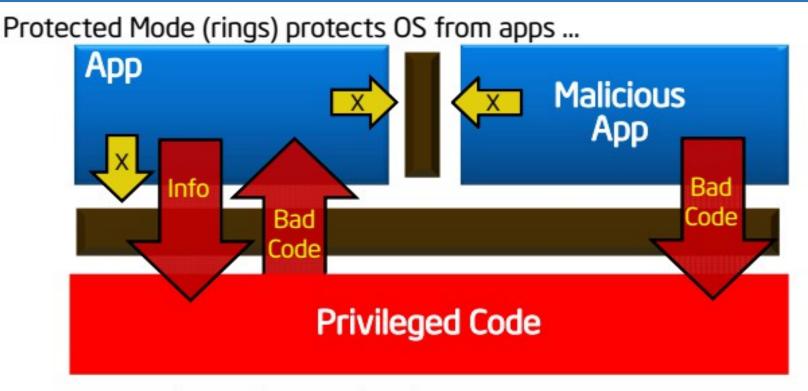


... and apps from each other ...

... UNTIL a malicious app exploits a flaw to gain full privileges and then tampers with the OS or other apps

Apps not protected from privileged code attacks

The Basic Issue: Why Aren't Compute Devices Trustworthy?



... and apps from each other ...

... UNTIL a malicious app exploits a flaw to gain full privileges and then tampers with the OS or other apps

Apps not protected from privileged code attacks

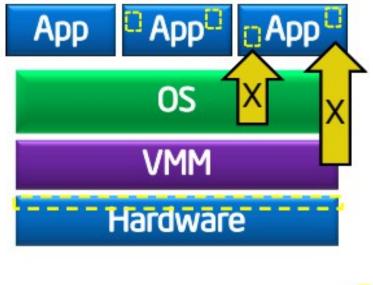
Application gains ability to defend its own secrets

- Smallest attack surface (App + processor)
- Malware that subverts OS/VMM, BIOS, Drivers etc. cannot steal app secrets

Familiar development/debug

- Single application environment
- Build on existing ecosystem expertise

Attack surface with Enclaves





SGX Enclaves

SGX introduces notion of enclave

- Isolated memory region for code & data
- New CPU instructions to manipulate enclaves and new enclave execution mode

Enclave memory encrypted and integrityprotected by hardware

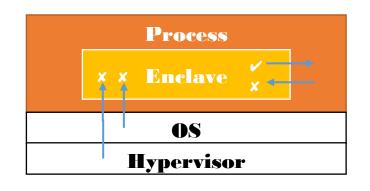
- Memory encryption engine (MEE)
- No plaintext secrets in main memory

Enclave memory can be accessed only by enclave code

- Protection from privileged code (OS, hypervisor)

Application has ability to defend secrets

- Attack surface reduced to just enclaves and CPU
- Compromised software cannot steal application secrets



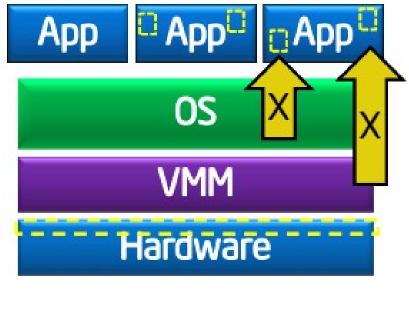
Application gains ability to defend its own secrets

- Smallest attack surface (App + processor)
- Malware that subverts OS/VMM, BIOS, Drivers etc. cannot steal app secrets

Familiar development/debug

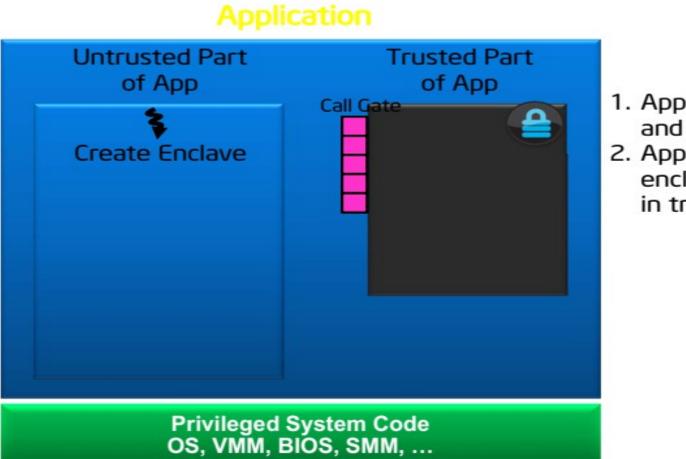
- Single application environment
- Build on existing ecosystem expertise

Attack surface with Enclaves



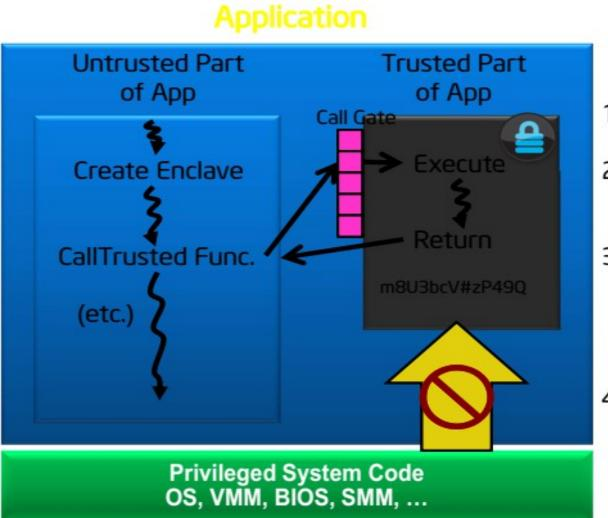


How SE Works: Protection vs. Software Attack



- App is built with trusted and untrusted parts
- App runs & creates enclave which is placed in trusted memory

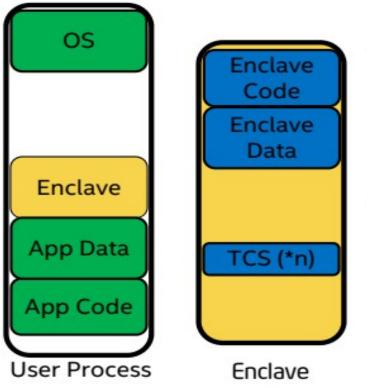
How SE Works: Protection vs. Software Attack



- App is built with trusted and untrusted parts
- App runs & creates enclave which is placed in trusted memory
- Trusted function is called; code running inside enclave sees data in clear; external access to data is denied
- Function returns; enclave data remains in trusted memory

SGX Programming Environment

Trusted execution environment embedded in a process



With its own code and data

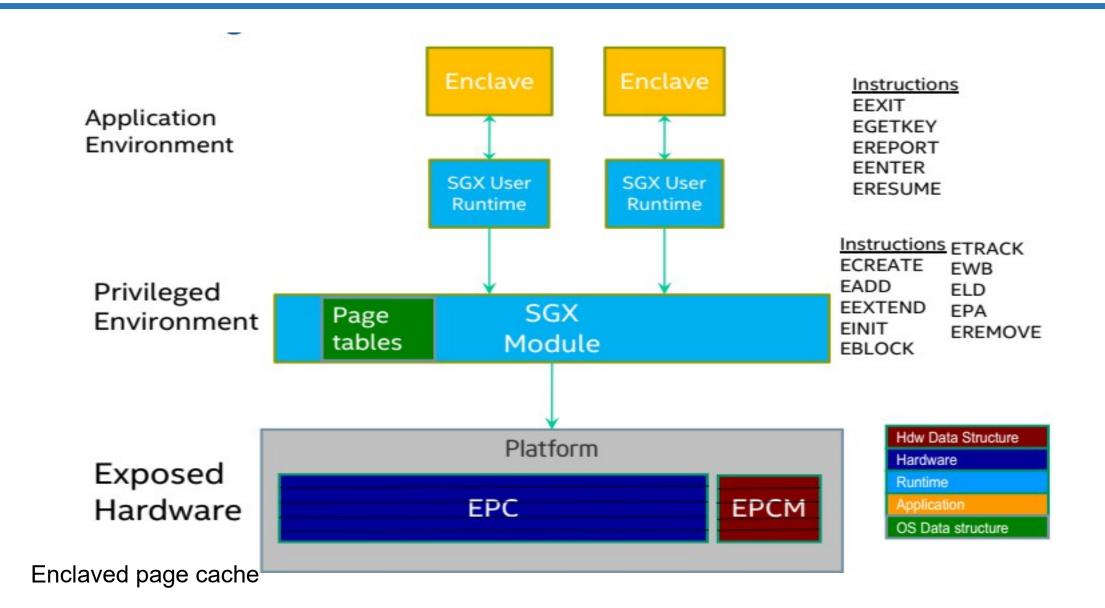
Provide Confidentiality

Provide integrity

With controlled entry points

Supporting multiple threads

SGX High-level HW/SW Picture



Memory Access Control

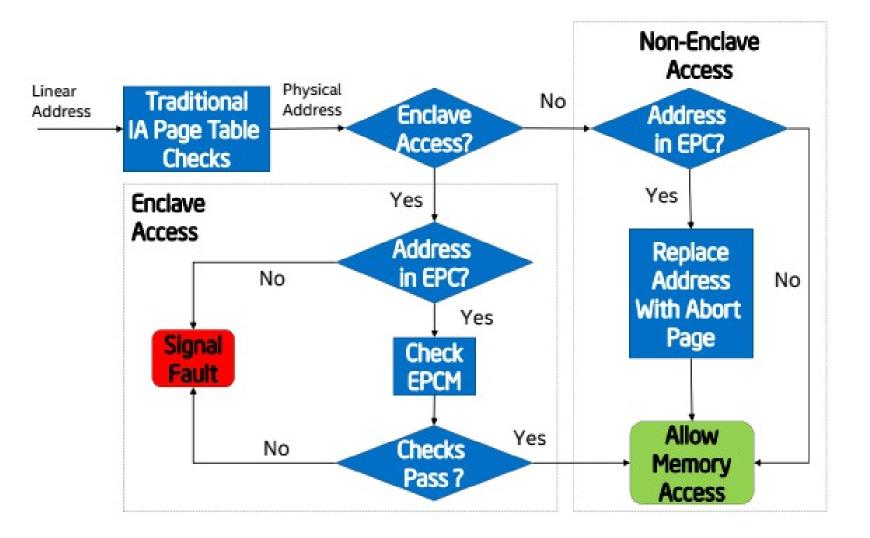
MAC from enclaves to "outside":

- All memory access has to conform to segmentation and paging policies by the OS/VMM.
- Enclaves cannot manipulate those policies, only unprivileged instructions inside an enclave.
- Code fetches from inside an enclave to a linear address outside that enclave will results in a General Protection Fault (0)exception.

From "outside" to enclaves

- Non-enclave accesses to EPC memory results in abort page semantics.
- Direct jumps from outside to any linear address that maps to an enclave do not enable enclave mode and result in a about page semantics and undefined behavior.
- Hardware detects and prevents enclave accesses using logical-to-linear address translations which are different than the original direct EA used to allocate the page. Detection of modified translation results in General Protection Fault (0).

SGX Access Control



SGX Instructions and Data Structures:

18 Instruction

- 13 Supervisor Instructions.
- 5 User Instructions.

13 Data Structures

- 8 data structures associated to a certain enclave.
- 3 data structures associated to certain memory page(s).
- 2 data structures associated to overall resource management.

SGX Supervisor Instructions:

ENCLS[EADD] ENCLS[EBLOCK] ENCLS[ECREATE] ENCLS[EDBGRD] ENCLS[EDBGWR] ENCLS[EEXTEND] ENCLS[EINIT] ENCLS[ELDB] ENCLS[ELDU] ENCLS[EPA] ENCLS[EREMOVE] ENCLS[ETRACK] ENCLS[EWB]

Add a page Block an EPC page Create an enclave Read/Write data by debugger Extend EPC page measurement Initialize an enclave Load an EPC page as blocked Load an EPC page as unblocked Add version array Remove a page from EPC Activate EBLOCK checks Write back/invalidate an EPC page

SGX User Instructions:

User Instruction ENCLU[EENTER] ENCLU[EEXIT] ENCLU[EGETKEY] ENCLU[EREPORT] ENCLU[ERESUME]

Description

Enter an Enclave

Exit an Enclave

Create a cryptographic key

Create a cryptographic report

Re-enter an Enclave

SGX Data Structures in Details:

SGX Enclave Control Structure (SECS) etc.

Thread Control Structure (TCS) point,

State Save Area (SSA) occurs

Page Information (PAGEINFO) management

virtual

Security Information (SECINFO)

Paging Crypto MetaData (PCMD): PAGEINFO

paged-out pag

Represents one enclave and it store Hash, ID, size

one for each thread in the enclave. It stores Entry pointer to SSA.

It save the state of the running threat when an AEX

data structure used as a parameter to the EPCinstruction

Linear Address, Effective address of the page (aka address)

SECINFO + SECS

Meta-data about an enclave page

R/W/X,Page type (SECS, TCS, normal page or VA)

Crypto meta-data of a paged-out page. With it used to verify, decrypt, and reload a

FWB writes out (the reserved field and) MAC values.

SGX Data Structures in Details:

Version Array (VA)

Each VA page is an EPC page to securely store the versions of evicted EPC pages with 512 slots, each with an 8-byte version number for a page evicted from the EPC.

- When an EPC page is evicted, an empty slot in a VA page receives the unique version number of the evicted page
- When the EPC page is reloaded, a VA slot must hold the page version when the VA slot is cleared.
- When evicting a VA page, a version slot in some other VA page must be used to receive the version for the VA being evicted.

SGX Data Structures in Details:

Enclave Page Cache Map (EPCM): used by the processor to track the contents of the EPC.

- EPCM is a secure structure the processor uses to track the contents of the EPC. It holds exactly one entry for each page currently loaded into the EPC. EPCM is not accessible by software, and the field layout is implementation specific. Contains, for instance, RWX, page type, linear address, state etc.one entry for each page currently loaded into the EPC.

Enclave Signature Structure (SIGSTRUCT): information about the enclave from the enclave signer.

- ENCLAVEHASH as SHA256 and four 3072-bit integers (MODULUS, SIGNATURE, Q1, Q2).

EINT Token Structure (EINITTOKEN):

- used by EINIT to verify that the enclave is permitted to launch.
- Contains, attributes, hash and signer of the enclave.
- Authenticated with a cryptographic MAC on EINITTOKEN using Launch key.

Report (REPORT): the output of the EREPORT instruction

- Attributes of the enclave
- Hash and signer of the enclave + data for communication between the enclave and the target enclave
- A CMAC on the report using report key

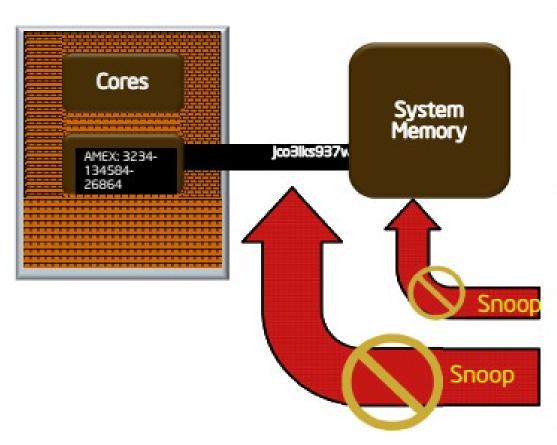
Report Target Info (TARGETINFO):

- An input parameter to EREPORT to identify the enclave able to cryptographically verify the REPORT structure returned by EREPORT.
- Contains attributes and hash of target enclave.

Key Request (KEYREQUEST):

- An input parameter to the EGETKEY instruction to select the key and any additional parameters to derive that key.

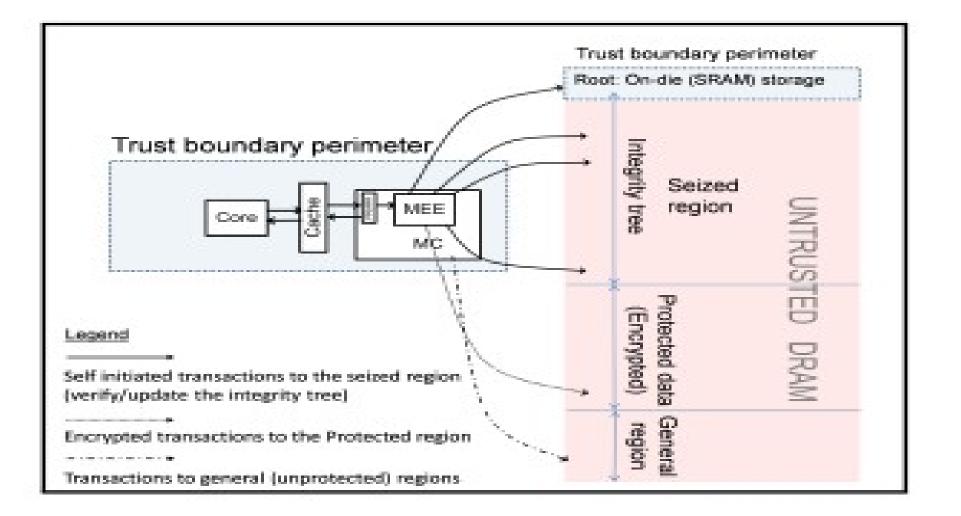
Protection vs. Memory Snooping Attacks



Non-Enclave Access

- Security perimeter is the CPU package boundary
- Data and code unencrypted inside CPU package
- Data and code outside CPU package is encrypted and/or integrity checked
- External memory reads and bus snoops see only encrypted data

Memory Encryption Engine



Memory Encryption Engine

Objective 1. Providing confidentiality for the data that is written to the Protected region (on the DRAM). Objective 2. Data integrity with replay prevention, assuring that data which is read back from the DRAM's Protected region to the CPU, is the same data that was most recently written from the CPU to the DRAM. Remark 1. The MEE is not designed to be an Oblivious RAM. An adversary with the assumed ability to track DRAM changes over time, can, by definition, carry out traffic analysis. He can learn when CL's are written, and to which CL addresses (though the contents of this traffic remains confidential). Preventing such analysis is not an objective of the MEE.

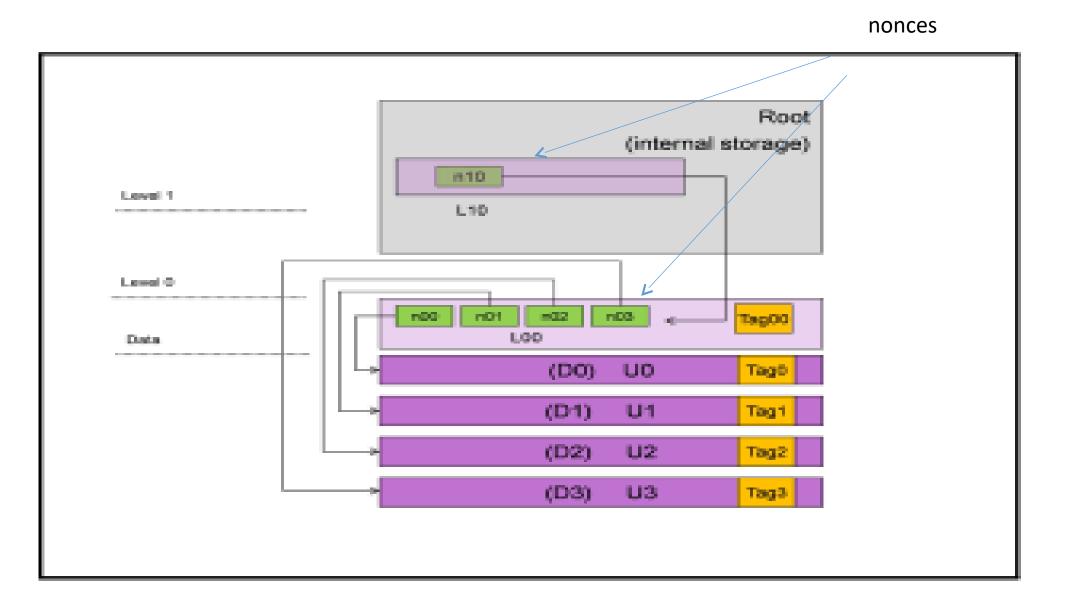
Property 1. The MEE keys are generated uniformly at random at boot time, and never leave the die.

Property 2. The encryption keys and the authentication keys are separate.

Property 3 (Drop-and-lock policy). *Tree verifications* (and updates) enforce the following "drop-and-lock" policy. The MEE computes the MAC tags of data that it reads,

and compares them to expected values, fetched from the integrity tree on the DRAM. If all comparisons match, the operation continues. However, as soon as any mismatch is detected, the MEE emits a failure signal, drops the transaction (i.e., no unverified data ever reaches the cache) and immediately locks the MC (i.e., no further transactions are serviced). This causes the system to hang, and it needs to be re-booted. After re-boot, the MEE starts over with newly generated keys.

Memory Encryption Engine: Integrity Tree



Memory Encryption Engine: Performance

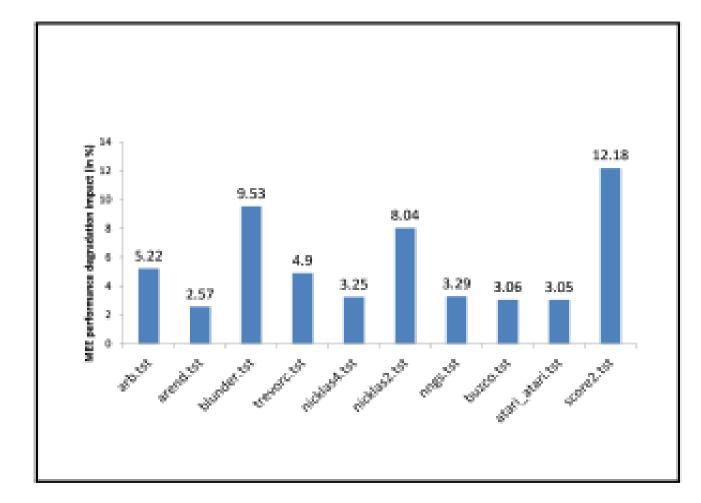


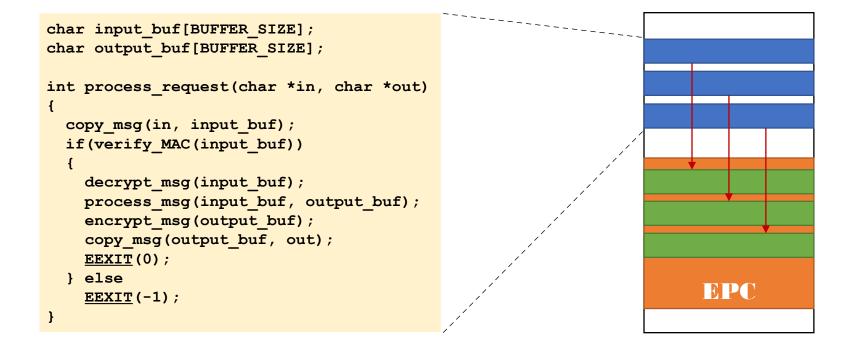
Figure 5: Performance comparison of the 445.gobmk component of SPECINT 2006, with 10 input files (see explanations in the text). The bars show that the performance degradation (in %) incurred by enabling the MEE, varies from 2.2% to 14%, with an average of 5.5%.

SGX SDK Code Sample

```
SGX application: untrusted code
                                                        Enclave: trusted code
char request buf[BUFFER SIZE];
char response buf[BUFFER SIZE];
                                               char input buf[BUFFER SIZE];
int main()
                                               char output buf[BUFFER SIZE];
{
                                               int process request(char *in, char *out)
  . . .
  while(1)
                                                 copy msg(in, input buf);
   receive(request buf);
                                                 if(verify MAC(input buf))
   ret = EENTER(request buf, response buf);
   if (ret < 0)
                                                   decrypt msg(input buf);
      fprintf(stderr, "Corrupted message\n");
                                                   process msg(input buf, output buf);
    else
                                                   encrypt msg(output buf);
      send(response buf);
                                                   copy msg(output buf, out);
                                                   EEXIT(0);
                                                 } else
                                                   EEXIT(-1);
                                               }
```

- · Receives encrypted requests
- Processes them in enclave
- Sends encrypted responses

SGX Enclave Construction



Enclave populated using special instruction (EADD)

- · Contents initially in untrusted memory
- · Copied into EPC in 4KB pages

Both data & code copied before execution commences in enclave

SGX Enclave Construction

Enclave contents distributed in plaintext

- Must not contain any (plaintext) confidential data

Secrets provisioned after enclave constructed and integrity verified

Problem: what if someone tampers with enclave?

- Contents initially in untrusted memory

```
int process request(char *in, char *out)
int process request(char *in, char *out)
                                                      copy msg(in, input buf);
  copy msg(in, input buf);
                                                      if(verify MAC(input buf))
  if (verify MAC (input buf))
    decrypt msg(input buf);
                                                        decrypt msg(input buf);
                                                        process msg(input buf, output buf);
   process msg(input buf, output buf);
                                                        copy msg(output buf, external buf);
   encrypt msg(output buf);
   copy msg(output buf, out);
                                                        encrypt msg(output buf);
                                                        copy msg(output buf, out);
   EEXIT(0);
                                                        EEXIT(0);
  } else
   EEXIT(-1);
                                                      } else
                                                        EEXIT(-1);
```

SGX Enclave Attestation

Is my code running on remote machine intact? Is code really running inside an SGX enclave?

- Local attestation
 - Prove enclave's identity (= measurement) to another enclave on same CPU
- Remote attestation
 - Prove enclave's identity to remote party

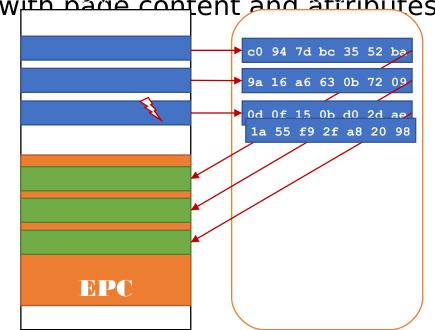
Once attested, enclave can be trusted with secrets

SGX Enclave Measurement

CPU calculates enclave measurement hash during enclave construction

- Each new page extends hash with name content and attributes (read/write/execute)
- Hash computed with SHA-256

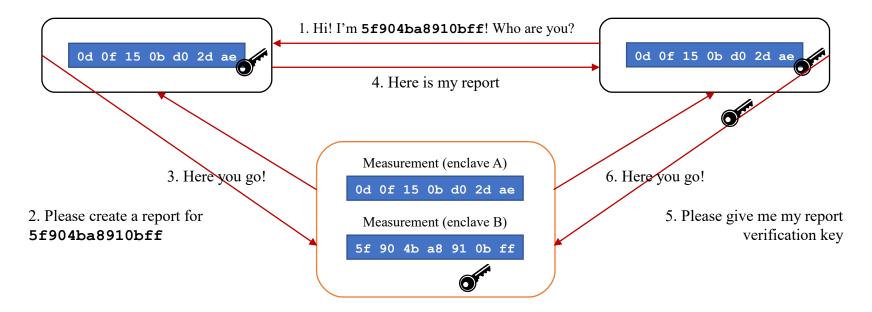
Measurement can be used to attest enclave to local or remote entity



CPU calculates enclave measurement hash during enclave construction Different measurement if enclave modified

Local Attestation

Prove identity of A to local enclave B



- 1. Target enclave B measurement required for key generation
- 2. Report contains information about target enclave B, including its measurement
- 3. CPU fills in report and creates MAC using report key, which depends on random CPU fuses and target enclave B measurement
- 4. Report sent back to target enclave B
- 5. Verify report by CPU to check that generated on same platform, i.e. MAC created with same report key (available only on same CPU)
- 6. Check MAC received with report and do not trust A upon mismatch

Remote Attestation

Transform local report to remotely verifiable "quote"

Based on provisioning enclave (PE) and quoting enclave (QE)

- Architectural enclaves provided by Intel
- Execute locally on user platform

Each SGX-enabled CPU has unique key fused during manufacturing

- Intel maintains database of keys

Remote Attestation

PE communicates with Intel attestation service

- Proves it has key installed by Intel
- Receives asymmetric attestation key

QE performs local attestation for enclave

- QE verifies report and signs it using attestation key
- Creates quote that can be verified outside platform

Quote and signature sent to remote attester, which communicates with Intel attestation service to verify quote validity

SGX Limitations & Research Challenges

Amount of memory enclave can use needs to be known in advance

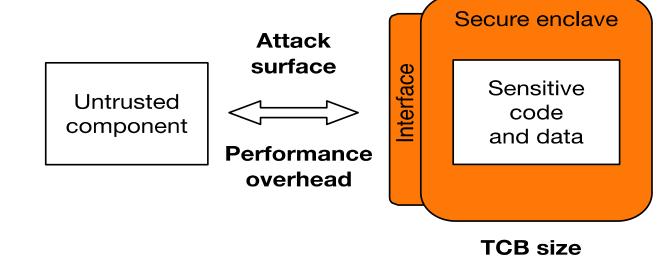
- Dynamic memory support in SGX v2

Security guarantees not perfect

- Vulnerabilities within enclave can still be exploited
- Side-channel attacks possible

Performance overhead

- Enclave entry/exit costly
- Paging very expensive



Application partitioning? Logacy codo?

3. Description of SGX-LKL

SGX-LKL: Supporting Managed Runtimes in SGX

Many applications need runtime support

- JVM
- .NET
- JavaScript/V8/Node.js

Requires complex system support

- Dynamic library loading
- Filesystem support
- Signal handling
- Complete networking stack

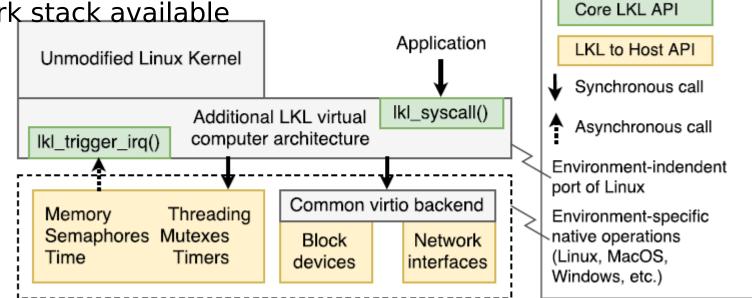




SGX-LKL: Linux Kernel Library in SGX Enclaves

Based on Linux Kernel Library (LKL)

- Implemented as architecture-specific port of mainline Linux (github.com/lkl)
- Follows Linux no MMU architecture
- Full filesystem support
- Full network stack available



Legend

SGX-LKL Architecture

Runs unmodified Linux applications in SGX enclaves

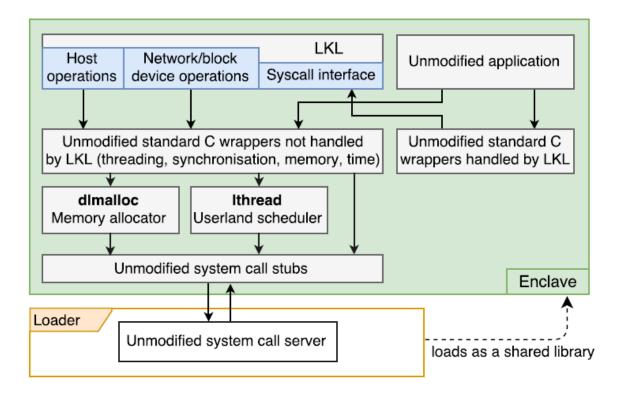
Applications and dependencies provided via **disk image**

Full Linux kernel functionality available

Custom memory allocator

User-level threading

 In-enclave synchronisation primitives



SGX-LKL Architecture: How many instructions in enclaves

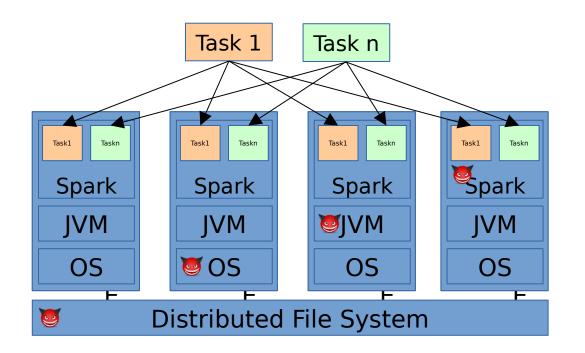
Application	Total code size (LOCs)	Enclave size (LOCs)
Memcached	31,000	12,000 (40%)
DigitalBitbox	23,000	8,000 (38%)
LibreSSL	176,000	38,000 (22%)

4. Description of SGX-Spark

Secure Big Data Processing

Processing of large amounts of sensitive information Outsourcing of data storage and processing Cloud provider can access processed data

- Not acceptable for number of industries



def main(args: Array[String]) {
 new SparkContext(new SparkConf())
 .textFile(args(0))
 .flatMap(line => {line.split(" ")})
 .map(word => {(word, 1)})
 .reduceByKey{case (x, y) => x + y}
 .saveAsTextFile(args(1))

}

Apache Spark

Spark is built on the concept of *distributed datasets*, which contain arbitrary Java or Python objects.

You create a dataset from external data, then apply parallel operations to it. The building block of the Spark API is its RDD API. In the RDD API, there are two types of operations: *transformations*, which define a new dataset based on previous ones, and *actions*, which kick off a job to execute on a cluster.

On top of Spark's RDD API, high level APIs are provided, e.g. DataFrame APIand Machine Learning API. These high level APIs provide a concise way to conduct certain data operations. In this page, we will show examples using RDD API as well as examples using high level APIs.

Secure Machine Learning

Secure machine learning (ML) killer application for Maru

- Resource-intensive thus good use case for cloud usage
- Raw training data comes with security impliations

Complex implementations of ML algorithms cannot be adapted for SGX

- Consider Spark MLlib with 100s of algorithms

Challenges

- Extremely data-intensive domain
- Must support existing frameworks (Spark, TensorFlow, MXNet, CNTK, ...)
- ML requires **accelerators** support (GPUs, TPUs, ...)
- Prevention of side-channel attacks

State of the Art

Protect confidentiality and integrity of tasks and input/output data

Opaque [Zheng, NSDI 2017]

- Hide access patterns of distributed data analytics (Spark SQL)
- Introduces new oblivious relational operators
- Does not support arbitrary/existing Scala Spark jobs

VC3 [Schuster, S&P 2015]

- Protects MapReduce Hadoop jobs
- Confidentiality/integrity of code/data; correctness/completeness of results
- No support for existing jobs \rightarrow Re-implement for VC3

SGX Support for Spark

SGX-Spark

- Protect data processing from infrastructure provider
- Protect confidentiality & integrity of existing jobs
- No modifications for end users
- Acceptable performance overhead

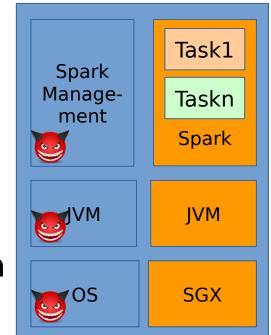
Idea:

Execute only sensitive parts of Spark inside enclave

- Code that accesses/processes sensitive data

Code outside of enclave only accesses encrypted data

- Partition Spark
- Run two collaborating JVMs, inside enclave and outside of enclave



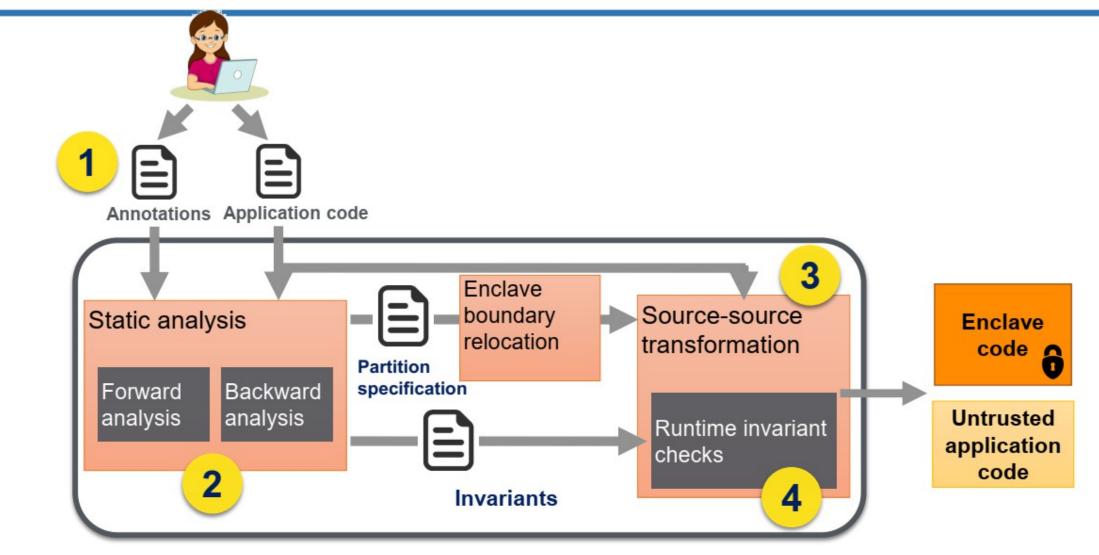
1. Partitioning Spark

Goal: Move minimal amount of Spark code to enclave

Outside	Enclave
HadoopRDD Provide iterator over input data partition (encrypted)	
<pre>MapPartitionsRDD Execute user-provided function (f) (eg flatMap(line => {line.split(" ")}) (i) Serialise user-provided function f (ii) Send f and it to enclave JVM (iv) Receive result iterator it_result it2 = it_result</pre>	(iii) Decrypt input data (iv) Compute f(it) = it_result (v) Encrypt result
Execute user-provided reduce function g	(iii) Decrypt input data (iv) Compute g(it2) = it2_result (v) Encrypt result
ResultTask	

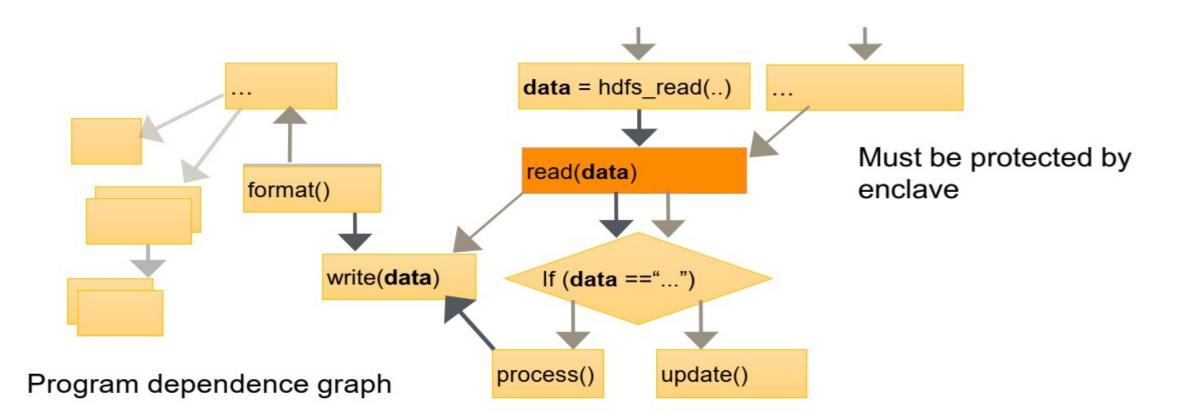
Output results

A partitioning framework



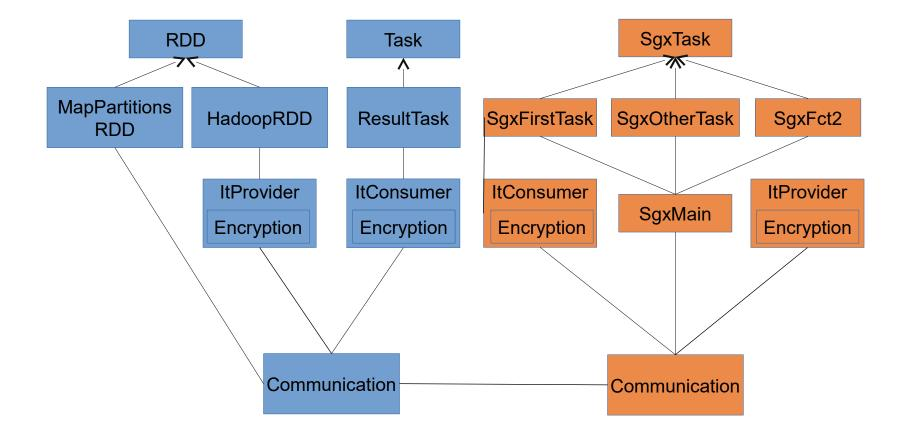
Compiler-based framework for partitioning C applications

Data flow analysis for partitioning



To ensure data confidentiality: To ensure data integrity: forward dataflow analysis backward dataflow analysis

Partitioning Spark



Partitioning Spark

